PARTS ST

2½-TON · 6 x 6





UNITED STATES ARMY MODEL AFKWX-353

W-374-ORD-2597 (W-398-QM-11595)

U. S. REGISTRATION NUMBERS 4209658 4300109 to 4300458 Inc. 4484334 to 4484952 Inc. 4549571 to 4550161 Inc.

General Motors Truck

TM 10-1450

Effective May 1, 1943

FORM X-142121

TM 10-1450 WAR DEPARTMENT

Washington, January 26, 1942

TM 10-1450, Parts List, Truck, 2½-Ton, 6x6 GMC (Model AFKWX-353) published by the General Motors Truck & Coach Co. Division of Yellow Truck & Coach Manufacturing Co. is furnished for the information and guidance of all concerned.

[AG 062.11 (4-26-41) PC (C), June 10, 1941]

By order of the Secretary of War:

G. C. MARSHALL, Chief of Staff

Official:

E. S. ADAMS,

Major General,

The Adjutant General

PARTS BOOK

TRUCK CHASSIS AND BODY

MODEL AFKWX-353

Built for United States Army

Refer to page 3 for Vehicle Identification and Serial Numbers. Refer to page 4 for a list of Major Groups and Sub Groups.

> Always specify serial number of vehicle when ordering parts

GENERAL MOTORS TRUCK & COACH


DIVISION OF
YELLOW TRUCK & COACH MANUFACTURING COMPANY
PONTIAC, MICHIGAN

Printed in U. S. A.

EFFECTIVE 5-1-43

X-142121

| Indexes | D |
|--|----|
| Engine | 01 |
| Clutch | 02 |
| Fuel System | 03 |
| Exhaust | 04 |
| Cooling | 05 |
| Electrical | 06 |
| Transmission | 07 |
| Transfer Case | 08 |
| Propeller Shaft and Universal Joint | 09 |
| Axle—Front | 10 |
| Axle—Rear | 11 |
| Brakes (less Drums) | 12 |
| Wheels, Hubs and Drums | 13 |
| Steering | 14 |
| Frame and Brackets | 15 |
| Springs and Shock Absorbers | 16 |
| Fenders, Running Boards, Hood, (Misc.SheetMetal) | 17 |
| Body | 18 |
| Bumpers and Guards | 21 |
| Misc. Body, Chassis and Accessories | 22 |
| General Use, Standardized Parts | 23 |
| Fire Extinguisher | 24 |
| Bearing Chart | 25 |
| Gun Mounts | 27 |



3-87

GMC TRUCK 11/2 to 3-TON 6 x 6 TRUCK

INTRODUCTION

This book contains a complete list of all serviceable parts used in construction of Models shown below.

Book is arranged in groups, these groups appear in book in same sequence as shown on title page.

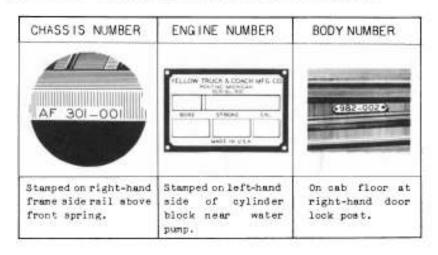
VEHICLE IDENTIFICATION

Data contained in this book applies to Vehicles with serial numbers as follows:

| Model | GMC Chassis Serial Numbers | No. of Vehicles | Wheelbase |
|------------------------|-------------------------------|--------------------|--|
| AFKWX-353 | 3687 to 5247 incl. | 1561 | 164" |
| GMC Sales Order No. | Governm | 200 | U. S. A. Registration No's |
| T. C. 200471 | W-374-ORD | -2597 | 4209658 only |
| | (W-398-QM- | 11595) | 4300109 to 4300458 incl. 4484334 to 4484952 incl. 4549571 to 4550161 incl. |

SERIAL NUMBERS

As it is important to always specify serial number of vehicle when ordering parts, we are showing below the various points where these numbers appear.



LIST OF MAJOR GROUPS AND SUB-GROUPS

Parts listed in this book are arranged in the following sequence:

| | rans insieu in inis book are una | ıyeu | in the following sequence. |
|----|---|---|---|
| 01 | ENGINE GROUP | | REAR AXLE GROUP |
| | 0100 Engine Assembly 0101 Cylinder Block and Head | | 1100 Rear Axle Assy, 1101 Housing Assy. |
| | 0102 Crankshaft, Bearings and Caps | | 1102 Axle Drive Shafts |
| | 0103 Pistons, Rings and Piston Pins | | 1103 Differential and Carrier Assy, and Bearings |
| | 0104 Connecting Rods and Bearings 0105 Valves, Springs, Guides, Tappets, Lifts, Rocker | 12 | 1104 Differential, Drive Gear and Pinion and Bearings BRAKES GROUP |
| | Arm and Shaft | 12 | 1201 Hand Brake |
| | 0106 Camshaft, Timing, Bearings, Etc. 0107 Oil Pump, Oil Pan, Gauge and Oil Filter | | 1202 Shoes and Lining |
| | 0108 Manifold | | 1203 Brake Shoe Support, Guide, Springs, Adjusting Pins |
| | 0109 Flywheel, Ring Gear, Etc. | | 1204 Pedal |
| 02 | 0110 Engine Mounting CLUTCH GROUP | | 1205 Master Cylinder 1207 Wheel Cylinders |
| 02 | 0201 Clutch Disc | | 1208 Brake Dust Shield |
| | 0202 Cover, Pressure Plate and Springs | | 1209 Brake Lines, Pipes, Hoses |
| | 0203 Release Lever, Bearing, Forks, Etc. 0204 Pedal | | 1210 Hydrovac Cylinder 1211 Hydrovac Lines and Fittings |
| | 0205 Pilot Bearing | | 1212 Brake Pull Rods, Cables and Cross Shafts |
| | 0207 Clutch Housing, Etc. | 13 | WHEELS, HUBS AND DRUMS GROUP |
| 03 | FUEL SYSTEM GROUP 0300 Fuel Tank and Tank Gauge Unit | | 1301 Wheel Assy., Bearings, Retainers, Etc., 1302 Hubs, Drums, Wheel Studs and Nuts |
| | 0301 Carburetor, Air Cleaner | 14 | STEERING GROUP |
| | 0302 Fuel Pump and Fuel Filter | | 1401 Drag Link |
| | 0303 Accelerator, Throttle and Choke 0304 Fuel Lines | | 1402 Tie Rod 1403 Gear Assy. |
| | 0305 Governor | | 1404 Wheel Assy. |
| 04 | EXHAUST GROUP | | 1405 Brackets |
| | 0401 Muffler 0402 Pipe and Tail Pipe | 15 | FRAME AND BRACKETS GROUP 1500 Frame and Brackets |
| 05 | COOLING GROUP | | 1501 Towing Attachment |
| | 0501 Radiator Shell, Core, Filler Cap and Grille | | 1502 Pintle Hook 1503 Spring Brackets |
| | 0502 Thermostat and Thermometer 0503 Water Pump, Fan, Belt | | 1504 Fender and Running Board Brackets and Hangers |
| | 0504 Radiator Mountings | | 1505 Spare Wheel Carrier |
| | 0505 Engine Water Fittings and Hose | 16 | SPRINGS AND SHOCK ABSORBERS GROUP 1601 Front and Rear Springs |
| 96 | 0601 Conserves and Recorder | | 1602 Shackles |
| | 0601 Generator and Regulator 0602 Starting Motor | | 1603 Shock Absorbers |
| | 0603 Distributor and Condenser | 17 | 1604 Torque Rods HOODS, FENDERS, RUNNING BOARDS, |
| | 0604 Ignition Coil, Wiring, Spark Plugs, Ignition Switch 0605 Instruments | • | APRONS (MISC. SHEET METAL) GROUP |
| | 0606 Light Switches and Wiring Harness | | 1701 Fenders 1702 Splash Shield |
| | 0607 Headlamps, Sealed Beams 0608 Stop and Tail Lamp | | 1703 Running Boards |
| | 0609 Horn | 18 | BODY GROUP |
| | 0610 Battery, Battery Hangers and Starting Cables and Connections | | 1801 Cab Mounting 1803 Floor Boards |
| 07 | TRANSMISSION GROUP | | 1804 Cab Seats |
| | 0700 Transmission Assy. | | 1808 Cab 1809 Instrument Panel and Compartment |
| | 0701 Transmission Case 0703 Main Drive Pinion and Bearings | | 1810 Cowl Ventilator |
| | 0704 Main Shaft, Countershaft and Gears, Reverse | | 1811 Windshield Glass and Windshield Wiper |
| | Idler Gears and Bearings 0706 Shift Forks, Levers | 21 | BUMPERS AND GUARDS GROUP 2101 Bumpers |
| 08 | TRANSFER CASE GROUP | | 2103 Radiator Guard |
| •• | 0800 Transfer Case Assy. | 22 | MISCELLANEOUS BODY, CHASSIS AND |
| | 0801 Transfer Case 0802 Drive Gear, Shaft, Bearings | | ACCESSORIES 2201 Tarpaulins |
| | 0803 Driven Gear, Shaft, Bearings | | 2202 Rear View Mirrors |
| | 0804 Idler Gear, Shaft, Bearings | | 2203 Identification and Caution Plates 2204 Speedometers and Parts |
| | 0805 Shift Shaft Fork and Shift Levers 0809 Mounting | 23 | GENERAL USE, STANDARDIZED PARTS |
| | 0810 Speedometer Gears | | GROUP |
| 09 | PROPELLER SHAFT AND UNIVERSAL JOINT GROUP | | 2301 Brake Fluid, Lubrication Gun and Fittings 2304 Misc. Bolts, Nuts, Screws, Washers, Etc. |
| | 0901 Propeller Shaft Assy., Tubes and Flanges | | 2305 Woodruff Keys |
| | 0902 Universal Joints | | 2306 Tools, Tire Chains 2309 Battery |
| 10 | FRONT AXLE GROUP | 24 | FIRE EXTINGUISHER SYSTEM |
| | 1000 Front Axle Assy, 1001 Housing | | 2402 Portable System and Parts |
| | 1002 Differential and Carrier Assy, and Bearings | 25 | BEARING CHART 2501 Bearings |
| | 1003 Drive Gear, Pinion and Bearings 1006 Steering Knuckle, Flange and Arm | 27 | GUN MOUNTS |
| | 1007 Axle Shaft and Universal Joint | | 2702 Machine Gun Mountings and Firing Equipment |
| | | | |

GMC PARTS LIST

ALPHABETICAL INDEX

| Name | Group | Name | Group |
|--|--|--|--|
| A ACCELERATOR ACCESSORIES—mise. ADJUSTING CAM—front brake. AIR CLEANER—carburetor AIR CLEANER—hydrovac cylinder. AMMETER ANCHOR PLATE & GUIDE—rear brake. ARM—steering AXLE—front AXLE—rear AXLE—rear AXLE—SHAFT—front AXLE SHAFT—rear | . 2300 . 1203 . 0301 . 1210 . 0605 . 1203 . 1006 . 1000 . 1100 | CRANK—starting CRANKSHAFT CROSS MEMBER—frame CYLINDER BLOCK CYLINDER—brake hydrovac CYLINDER—brake master CYLINDER—wheel brake CURTAIN—cab side D DASH | 0102 1500 0101 1210 1205 0101 1207 2201 |
| _ | . 1102 | DIFFERENTIAL—rear axle DIFFERENTIAL CARRIER—rear axle | 1103 1103 |
| B BALANCER—crankshaft BATTERY BATTERY HANGER BEARING—camshaft BEARING—clutch pilot BEARING—clutch release BEARING—crankshaft—main BEARING—front wheel | . 0610 . 0610 . 0106 . 0205 . 0203 . 0102 . 1301 | DIMMER SWITCH—headlamp DISC AND RIM DISTRIBUTOR DRAG LINK—steering DRIVEN MEMBER—clutch DRUM—front brake DRUM—rear brake DRUM—Hand brake DUST SHIELD—brake | 1301 0603 1401 0201 1302 1302 1201 |
| BEARING—differential BEARING—drive pinion | | E | |
| BEARING—rear wheel BEARING—steering knuckle BELT—fan and generator BLOCK—cylinder BRACKET—fender BRACKET—rear axle trunnion BRACKET—spring | . 1301 . 1006 . 0503 . 0101 . 1504 . 1604 | ENGINE ENGINE MOUNTING ENGINE SHIELD EXHAUST PIPE EXHAUST VALVE | 0110 1702 0402 |
| BRAKE DRUM BRAKE PEDAL | . 1302 | F | |
| BRAKE SHOE BUMPER—front axle BUMPER—rear axle BUMPER—front BUMPER—rear | . 1202 . 1000 . 1100 . 2101 | FACING—clutch FAN BLADE FILLER CAP—fuel tank FILLER NECK—radiator FILTER—oil FIRE EXTINGUISHER FLANGE—companion | 0503 0304 0501 0107 2402 |
| C CAB | . 1808 | FLANGE—propeller shaft FLOOR BOARD | 0901 |
| CABLE—battery CABLE—horn CABLE—ignition CABLE—speedometer CAMSHAFT CAP—crankshaft bearing | . 0610 . 0609 . 0604 . 2204 | FLYWHEEL FORK—clutch release FRAME FRONT AXLE FRONT BUMPER | 0109 0203 1500 1000 2101 |
| CAP—fuel tank | . 0304 | FRONT FENDER FRONT HUB | 1302 |
| CAP—radiator CARBURETOR CARRIER—spare wheel CASE—differential CASE—transmission CHECK VALVE—hydrovac CHOKE CONTROL CIRCUIT BREAKER—horn—fuel gauge. | . 0301 | FRONT SPRING FUEL FILTER FUEL GAUGE—instrument panel FUEL GAUGE—tank FUEL PUMP FUEL TANK | 0306 0605 0300 0302 |
| CLEANER—air CLUTCH | | GAUGE—fuel | 0605 |
| CLUTCH PEDAL CLUTCH PRESSURE PLATE COIL—ignition COLUMN—steering CONNECTING ROD CORE—radiator COUNTERSHAFT—transmission COVER—cylinder head COVER—timing gear COVER—transmission case COWL PANEL | . 0204 . 0202 . 0604 . 1403 . 0104 . 0501 . 0704 . 0106 . 0701 | GAUGE—oil GAUGE—water temperature GASKET SET—engine GEAR SHIFT LEVER. GEAR—speedometer GEAR—transmission mainshaft GENERATOR GOVERNOR—engine GRILLE—radiator GUARD—radiator GUN MOUNTING | 0605 0605 0100 0706 0810 0704 0601 0305 0501 2103 |

© PAPERPRINT.BE 2016

GMC PARTS LIST

ALPHABETICAL INDEX—Continued

| Name | Group | Name | | Group |
|---|--|--|---|--|
| H HAND BRAKE LEVER HAND WHEEL—steering HANGER—battery HEAD LAMP HORN HOSE—radiator HOUSING—front axle HOUSING—clutch and flywheel HOUSING—steering gear HOUSING—steering gear HOUSING—thermostat HUB—front HUB—rear HYDROVAC CYLINDER—brake | . 1404 . 0610 . 0607 . 0609 . 0505 . 1001 . 0207 . 1101 . 1403 . 1502 . 1302 . 1302 | PEDAL—brake PEDAL—clutch PILLOW BLOCK PIN—brake shoe PINION—differential PINTLE HOOK PISTON PITMAN ARM—stee PITMAN SHAFT—s PLATE—clutch PROPELLER SHAF PROPELLER SHAF PULLEY—fan PUMP—fuel PUMP—oil | P pring teering gear T—midship | 1204 0204 0901 1203 1104 1502 0103 1403 1403 0202 0901 0901 0503 0302 0107 |
| IDLER GEAR—reverse. IGNITION CABLE IGNITION COIL IGNITION SWITCH IMPELLER—water pump INSTRUMENT LAMP INSTRUMENT PANEL INSULATOR—engine support INTAKE VALVE J JACK—lifting L LAMP—blackout LAMP—fender | . 0604 . 0604 . 0604 . 0503 . 0605 . 0110 . 0105 | RADIATOR FILLER RADIATOR GUARD RADIATOR MOUNT REAR AXLE REAR BUMPER REAR HUB REAR SPRING REAR VIEW MIRR REGULATOR—volta RING—piston ROCKER ARM—valt ROD—connecting ROD—hand brake | R CAP CING OR ge | 0501 2103 0504 1100 2101 1302 1601 2202 0601 0103 0105 0104 |
| LAMP—head LAMP—tail LEVER—gear shift LEVER—hand brake LIFTER—valve LIGHTING SWITCH LINES—brake LINES—fuel LINING—service brake LINK—brake shoe LINK—shock absorber | 0607 0608 0706 1201 0105 0606 1209 0304 1202 | SEAT—cab SECTOR—hand brai SHAFT AND WORN SHAFT—front axle SHAFT—rear axle SHELL—radiator SHIFT FORK—transn SHIFT ROD—transn SHOCK ABSORBER | S ke 1—steering gear smission nission | 1703 1804 1201 1403 1007 1102 0501 0706 0706 1603 |
| M MAIN BEARING—crankshaft MAIN DRIVE GEAR—transmission MAIN DRIVE GEAR—transfer case MAINSHAFT—transmission MANIFOLD—exhaust and intake MASTER CYLINDER MIRROR—rear view MOUNTING—radiator MUFFLER MOUNTING—cab | 0703 0802 0704 0108 1205 2202 0504 | SIDE GEAR—differs SIDE MEMBER—fr SPARE WHEEL CA SPARK PLUG SPEEDOMETER GESPEEDOMETER HISPIDER—rear differs SPLASH SHIELD—SPRING—brake short SPRING—front SPRING—f | ential ameRRIERBLE EAR EAD cential fender e | . 1104 . 1500 . 1505 . 0604 . 2204 . 0810 . 2204 . 1104 . 1702 . 1203 . 1601 |
| OIL FILLER OIL FILTER OIL GAUGE OIL LEVEL INDICATOR OIL PAN OIL PUMP OIL SEAL—timing gear | . 0107 . 0605 . 0107 . 0107 | SPRING SEAT—rea STARTING MOTOR STEAM RELIEF TO STEP—cab STEERING ARM STEERING GEAR STEERING KNUCK | UBE LE LMP | . 1503 . 0602 . 0505 . 1504 . 1006 . 1403 |

© PAPERPRINT.BE 2016


GMC PARTS LIST

ALPHABETICAL INDEX—Continued

| Name | Group | Name | Group |
|---|--|--|----------------------------|
| SWITCH—head lamp dimmer | . 0604 | U UNDERPAN—flywheel UNIVERSAL JOINT—front axle UNIVERSAL JOINT—propeller shaft "U" BOLT—front spring | . 1005 |
| TAIL LAMP TAIL PIPE—muffler THERMOSTAT—water outlet THROTTLE CONTROL TIE ROD—radiator TIE ROD—steering TIMING GEAR—crankshaft | . 0402 . 0502 . 0303 . 0504 . 1402 . 0102 | V VALVE—intake and exhaust VENTILATING FAN—generator VENTILATOR—cowl VOLTAGE REGULATOR | . 0601 |
| TIMING GEAR—camshaft | . 2301 | w | |
| TORQUE ROD TOW HOOK TANSFER CASE TRANSMISSION TUBE—propeller shaft | . 1501 . 0800 . 0700 | WATER PUMP WHEEL—steering hand WHEEL—CYLINDER WIRING WINDSHIELD AND WINDSHIELD WIPER | . 1404 . 1207 . 0606 |

NUMERICAL PRICE LIST SHOWN AT BACK OF BOOK

© PAPERPRINT.BE 2016



8-301K

PLATE 01-1-ENGINE